DATA SHEET

NDL7503P Series

InGaAsP STRAINED MQW DC-PBH PULSED LASER DIODE MODULE 1310nm OTDR APPLICATION

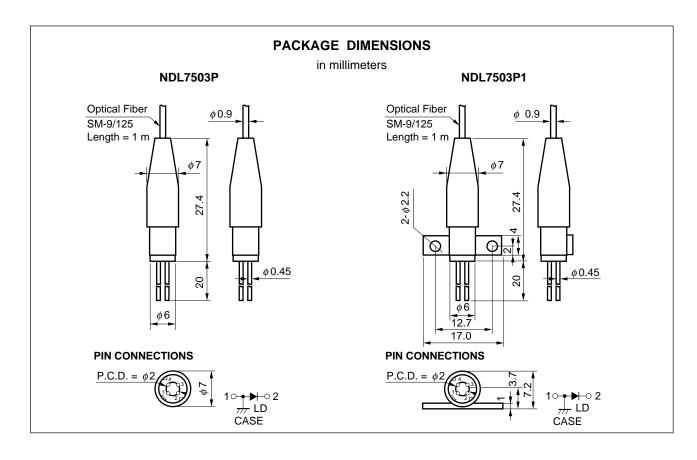
DESCRIPTION

NEC

NDL7503P Series is a 1310nm newly developed Strained Multiple Quantum Well (st-MQW) structure pulsed laser diode coaxial module with singlemode fiber. It is designed for light source of optical measurement equipment (OTDR).

FEATURES

- High output power
 Pf = 180 mW @IFP = 1000 mA⁻¹
- Long wavelength $\lambda c = 1310 \text{ nm}$
- Coaxial module without thermoelectric cooler.
- Singlemode fiber pigtail
 - *1 Pulse Conditions: Pulse width (PW) = 10 μ s, Duty = 1 %



The information in this document is subject to change without notice.

ORDERING INFORMATION

Part Number	Available Connector	Flange Type	
NDL7503P	Without Connector	no flange	
NDL7503PC	With FC-PC Connector		
NDL7503PD	With SC-PC Connector		
NDL7503P1	Without Connector	flat mount flange	
NDL7503P1C	With FC-PC Connector		
NDL7503P1D	With SC-PC Connector		

ABSOLUTE MAXIMUM RATINGS (Tc = 25 °C)

Parameter	Symbol	Ratings	Unit
Pulsed Forward Current ¹	I FP	1.2	А
Reverse Voltage	VR	2.0	V
Operating Case Temperature	Tc	-20 to +60	°C
Storage Temperature	Tstg	-40 to +85	°C
Lead Soldering Temperature (10sec)	Tsld	260	°C

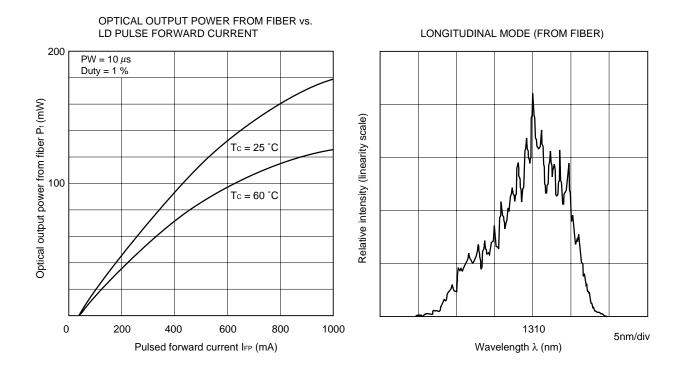
*1 Pulse Condition: Pulse Width (PW) = 10 μ s, Duty = 1 %

ELECTRO-OPTICAL CHARACTERISTICS (Tc = 25 °C)

Parameter	Symbol	Conditions	MIN.	TYP.	MAX.	Unit
Forward Voltage	Vfp	I _{FP} = 1000 mA, PW = 10 μs, Duty = 1 %		2.5	4.0	V
Threshold Current	Ith			35	65	mA
Optical Output Power from Fiber	Pf	I _{FP} = 1000 mA, PW = 10 μs, Duty = 1 %	110	180		mW
RMS Center Wavelength	λς	I _{FP} = 1000 mA, PW = 10 μs, Duty = 1 %	1290	1310	1330	nm
RMS Spectral Width	σ	IFP = 1000 mA, PW = 10 μs, Duty = 1 %		4.5	10.0	nm
Rise Time	tr	10 - 90 %			2.0	ns
Fall Time	tr	90 - 10 %			2.0	ns

ELECTRO-OPTICAL CHARACTERISTICS (Tc = 0 to +60°C)

Parameter	Symbol	Conditions	MIN.	TYP.	MAX.	Unit
Threshold Current	ltr				80	mA
Optical Output Power from Fiber	Pf	I _{FP} = 1000 mA, PW = 10 μs, Duty = 1 %	75			mW
RMS Center Wavelength	λς	I _{FP} = 1000 mA, PW = 10 μs, Duty = 1 %	1280		1342.5	nm
Temperature Dependency of Center Wavelength	$\Delta\lambda/\Delta T$			0.35		nm/°C
RMS Spectral Width	σ	I _{FP} = 1000 mA, PW = 10 μs, Duty = 1 %			10	nm



LASER DIODE FAMILY FOR OTDR APPLICATION

Features	1.31 <i>μ</i> m		1.55 <i>μ</i> m		FP ^{*1}	
Package	Part Number	P (mW) MIN./TYP.	Part Number	P (mW) MIN./TYP.	(mA)	Remarks
<i>φ</i> 5.6 CAN	NDL7103	290/320	NDL7153	220/240	1000	
	NDL7113	160/175	NDL7163	100/120	400	
4 pin Coaxial Module with SMF	NDL7503P/P1	110/180	NDL7553P/P1	95/145	1000	P : no flange
	NDL7513P/P1	70/110	NDL7563P/P1	60/80	400	P1: with flange
	NDL7514P/P1	25/50	NDL7564P/P1	20/40	400	
	NDL7515P/P1	20/30	NDL7565P/P1	8/11	400	
14 pin DIP Module with SMF	NDL7502P	125/190	NDL7552P	100/125	1000	with TEC and
	NDL7512P	90/110	NDL7562P	70/80	400	Thermistor
	NDL7510P	40/55	NDL7560P	20/30	400	

*1 Pulse conditions: pulse width = 10 μ s, duty = 1 % (modules) pulse width = 1 μ s, duty = 1 % (ϕ 5.6 can)

REFERENCE

Document Name	Document No.
NEC semiconductor device reliability/quality control system	LEI-1201
Quality grades on NEC semiconductor devices	C11531E
Semiconductor device mounting technology manual	C10535E
Guide to quality assurance for semiconductor devices	MEI-1202
Semiconductor selection guide	X10679E

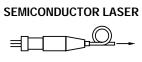
[MEMO]

[MEMO]

CAUTION

Within this module there exists GaAs (Gallium Arsenide) material which is a harmful substance if ingested. Please do not under any circumstances break the hermetic seal.





AVOID EXPOSURE-Invisible Laser Radiation is emitted from this aperture

The export of this product from Japan is prohibited without governmental license. To export or re-export this product from a country other than Japan may also be prohibited without a license from that country. Please call an NEC sales representative.

No part of this document may be copied or reproduced in any form or by any means without the prior written consent of NEC Corporation. NEC Corporation assumes no responsibility for any errors which may appear in this document.

NEC Corporation does not assume any liability for infringement of patents, copyrights or other intellectual property rights of third parties by or arising from use of a device described herein or any other liability arising from use of such device. No license, either express, implied or otherwise, is granted under any patents, copyrights or other intellectual property rights of NEC Corporation or others.

While NEC Corporation has been making continuous effort to enhance the reliability of its semiconductor devices, the possibility of defects cannot be eliminated entirely. To minimize risks of damage or injury to persons or property arising from a defect in an NEC semiconductor device, customers must incorporate sufficient safety measures in its design, such as redundancy, fire-containment, and anti-failure features.

NEC devices are classified into the following three quality grades:

"Standard", "Special", and "Specific". The Specific quality grade applies only to devices developed based on a customer designated "quality assurance program" for a specific application. The recommended applications of a device depend on its quality grade, as indicated below. Customers must check the quality grade of each device before using it in a particular application.

- Standard: Computers, office equipment, communications equipment, test and measurement equipment, audio and visual equipment, home electronic appliances, machine tools, personal electronic equipment and industrial robots
- Special: Transportation equipment (automobiles, trains, ships, etc.), traffic control systems, anti-disaster systems, anti-crime systems, safety equipment and medical equipment (not specifically designed for life support)
- Specific: Aircrafts, aerospace equipment, submersible repeaters, nuclear reactor control systems, life support systems or medical equipment for life support, etc.

The quality grade of NEC devices is "Standard" unless otherwise specified in NEC's Data Sheets or Data Books. If customers intend to use NEC devices for applications other than those specified for Standard quality grade, they should contact an NEC sales representative in advance.

Anti-radioactive design is not implemented in this product.

M4 96.5